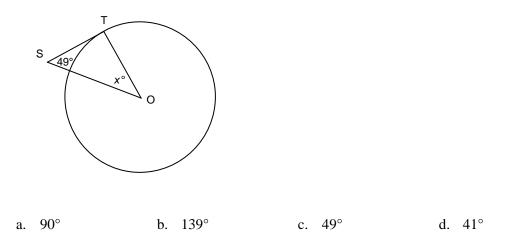
Name	:		
Date:			

Review for Grade 9 Math Exam - Unit 8 - Circle Geometry

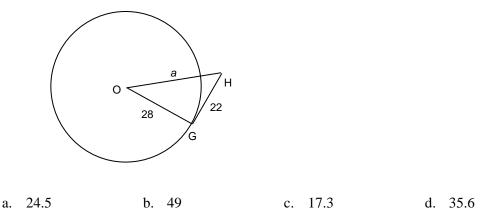
Multiple Choice

Identify the choice that best completes the statement or answers the question.

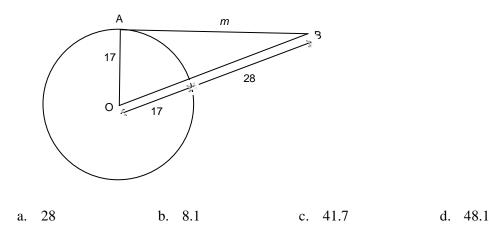
1. O is the centre of this circle and point T is a point of tangency. Determine the value of x° .



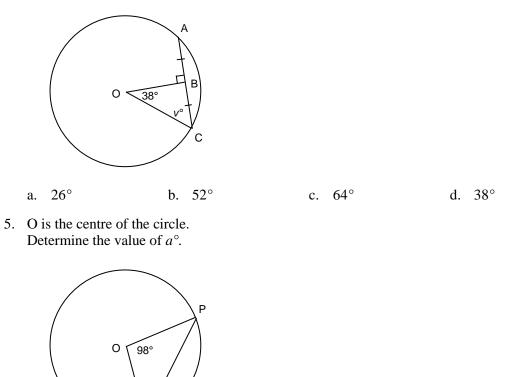
2. O is the centre of this circle and point G is a point of tangency. Determine the value of *a*. If necessary, give your answer to the nearest tenth.



3. O is the centre of this circle and point A is a point of tangency. Determine the value of *m*. If necessary, give your answer to the nearest tenth.



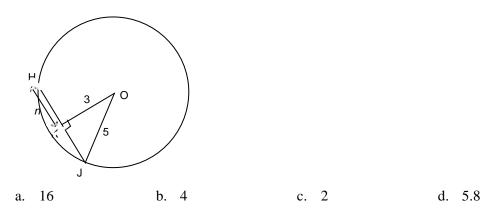
4. O is the centre of the circle. Determine the value of v° .



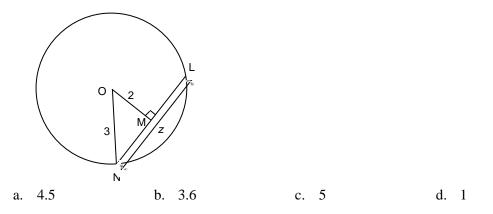


a. 49° b. 20.5° c. 41° d. 69.5°

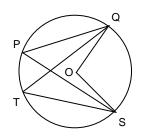
6. O is the centre of the circle. Determine the value of *n* to the nearest tenth, if necessary.



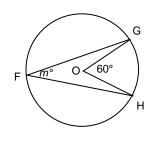
7. O is the centre of the circle.Determine the value of *z* to the nearest tenth, if necessary.



8. O is the centre of this circle. Identify all the inscribed angles subtended by the minor arc QS.



- a. ∠QOS
- b. $\angle PQT$ and $\angle PST$
- 9. O is the centre of this circle. Determine the value of m° .





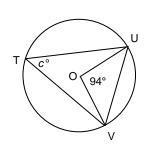
180°

94°

a.

b.

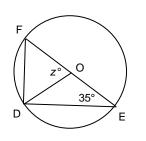
10. O is the centre of this circle. Determine the value of c° .



c. 180°
d. 60°

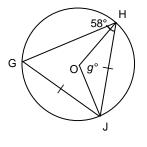
c.	90°
d.	47°

c. $\angle QPS$ and $\angle QTS$ d. $\angle QPS$ 11. O is the centre of this circle. Determine the value of z° .



a.	55°	c.	90°
b.	110°	d.	70°

12. O is the centre of this circle. Determine the value of g° .

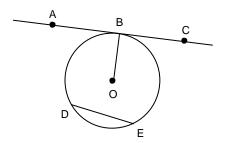


90°	с.	64°
58°	d.	116°

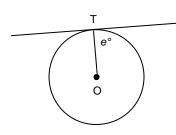
Short Answer

a. b.

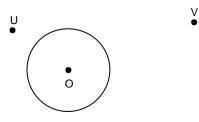
13. O is the centre of this circle. Which line is a tangent?



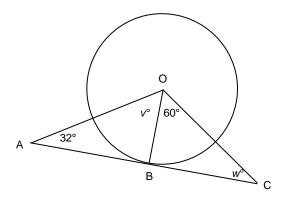
14. O is the centre of this circle. Point T is a point of tangency. What is the value of e° ?



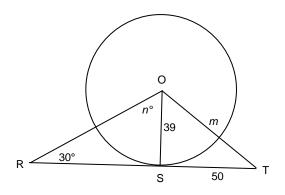
15. Is the line that passes through points U and V a tangent to the circle?



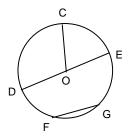
16. O is the centre of this circle and point B is a point of tangency. Determine the values of v° and w° .



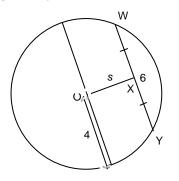
17. O is the centre of this circle and point S is a point of tangency. Determine the values of m and n° . If necessary, give your answers to the nearest tenth.



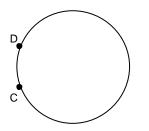
18. O is the centre of this circle.Which line segment is a diameter?



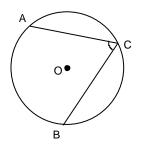
19. Point O is the centre of this circle. Without solving for *s*, sketch and label the lengths of any extra line segments you need to draw to determine the value of *s*.



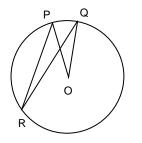
20. Label the major arc CD and the minor arc CD of this circle.



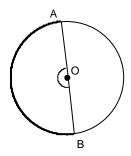
21. O is the centre of this circle. Is ∠ACB a central angle or an inscribed angle?



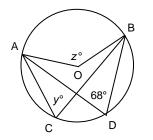
22. O is the centre of this circle. In this circle, identify the inscribed angle and the central angle subtended by the same minor arc.



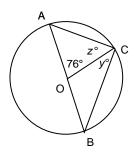
23. Point O is the centre of the circle. Arc AB is a semicircle. What is the measure of $\angle AOB$?



24. Point O is the centre of this circle. Determine the values of y° and z° .

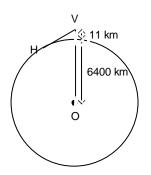


25. Point O is the centre of the circle. Determine the values of y° and z° .

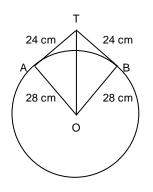


Problem

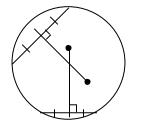
26. A Ruppell's Griffon Vulture holds the record for the bird with the highest documented flight altitude. It was spotted at a height of about 11 km above the Earth's surface. The radius of Earth is approximately 6400 km. How far was the vulture from the horizon, H? Calculate this distance to the nearest kilometre.



27. A circular mirror with radius 28 cm hangs from a hook. The wire is 48 cm long and is a tangent to the circle at points A and B. How far, to the nearest tenth, above the top of the mirror is the hook?



28. Draw a point at the centre of this circle. Label the point O. How do you know your answer is correct?

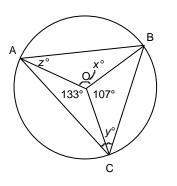


- 29. a) In a circle, can a chord be longer than a diameter of the circle? Explain.
 - b) In a circle, can a chord be shorter than a radius of the circle? Explain.
- 30. This arc is part of a circle.

Explain how you could locate the centre of the original circle.



- 31. A circle has diameter 38 cm. How far from the centre of the circle, to the nearest centimetre, is a chord 26 cm long?
- 32. Point O is the centre of the circle. Determine the values of x° , y° , and z° .



Review for Grade 9 Math Exam - Unit 8 - Circle Geometry Answer Section

MULTIPLE CHOICE

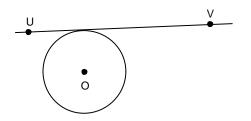
1.	ANS:	D	PTS:	1	DIF:	Easy		
	REF:	8.1 Properties	of Tang	gents to a Ci	rcle		LOC:	9.SS1
	TOP:	Shape and Spa	ace (Me	asurement)	KEY:	Conceptual Un	ndersta	nding
2.	ANS:	D	PTS:	1	DIF:	Easy		
	REF:	8.1 Properties	of Tang	gents to a Ci	rcle		LOC:	9.SS1
	TOP:	Shape and Spa	ace (Me	asurement)	KEY:	Conceptual Un	ndersta	nding
3.	ANS:	С	PTS:	1	DIF:	Moderate		
	REF:	8.1 Properties	of Tang	gents to a Cir	rcle		LOC:	9.SS1
	TOP:	Shape and Spa	ace (Me	asurement)	KEY:	Conceptual Un	ndersta	nding
4.	ANS:	В	PTS:	1	DIF:	Easy	REF:	8.2 Properties of Chords in a Circle
	LOC:	9.SS1	TOP:	Shape and S	Space (Me	asurement)	KEY:	Conceptual Understanding
5.	ANS:	С	PTS:	1	DIF:	Easy	REF:	8.2 Properties of Chords in a Circle
	LOC:	9.SS1	TOP:	Shape and S	Space (Me	asurement)	KEY:	Conceptual Understanding
6.	ANS:	В	PTS:	1	DIF:	Easy	REF:	8.2 Properties of Chords in a Circle
	LOC:	9.SS1	TOP:	Shape and S	Space (Me	asurement)	KEY:	Conceptual Understanding
7.	ANS:	А	PTS:	1	DIF:	Easy	REF:	8.2 Properties of Chords in a Circle
	LOC:	9.SS1	TOP:	Shape and S	Space (Me	asurement)	KEY:	Conceptual Understanding
8.	ANS:	С	PTS:	1	DIF:	Easy	REF:	8.3 Properties of Angles in a Circle
	LOC:	9.SS1	TOP:	Shape and S	Space (Me	asurement)	KEY:	Conceptual Understanding
9.	ANS:	А	PTS:	1	DIF:	Easy	REF:	8.3 Properties of Angles in a Circle
	LOC:	9.SS1	TOP:	Shape and S	Space (Me	asurement)	KEY:	Conceptual Understanding
10.	ANS:	D	PTS:	1	DIF:	Moderate	REF:	8.3 Properties of Angles in a Circle
	LOC:	9.SS1	TOP:	Shape and S	Space (Me	asurement)	KEY:	Conceptual Understanding
11.	ANS:	D	PTS:	1	DIF:	Moderate	REF:	8.3 Properties of Angles in a Circle
	LOC:	9.SS1	TOP:	Shape and S	Space (Me	asurement)	KEY:	Conceptual Understanding
12.	ANS:	D	PTS:	1	DIF:	Moderate	REF:	8.3 Properties of Angles in a Circle
	LOC:	9.SS1	TOP:	Shape and S	Space (Me	asurement)	KEY:	Conceptual Understanding

SHORT ANSWER

13. ANS: AC

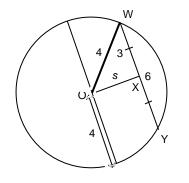
14.	PTS: 1 LOC: 9.SS1 ANS: 90°	DIF: TOP:	Easy REF: 8.1 Properties of Shape and Space (Measurement)	6
	PTS: 1 LOC: 9.SS1	DIF: TOP:	Easy REF: 8.1 Properties of Shape and Space (Measurement)	6

15. ANS: Yes.



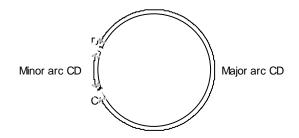
- PTS: 1 DIF: Moderate REF: 8.1 Properties of Tangents to a Circle LOC: 9.SS1 TOP: Shape and Space (Measurement) KEY: Conceptual Understanding 16. ANS: $v^{\circ} = 58^{\circ}, w^{\circ} = 30^{\circ}$ PTS: 1 DIF: Moderate REF: 8.1 Properties of Tangents to a Circle LOC: 9.SS1 TOP: Shape and Space (Measurement) KEY: Conceptual Understanding 17. ANS: $m = 63.4, n^{\circ} = 60^{\circ}$ PTS: 1 REF: 8.1 Properties of Tangents to a Circle DIF: Moderate LOC: 9.SS1 TOP: Shape and Space (Measurement) KEY: Conceptual Understanding 18. ANS: DE PTS: 1 DIF: Easy REF: 8.2 Properties of Chords in a Circle
- LOC: 9.SS1 TOP: Shape and Space (Measurement) KEY: Conceptual Understanding 19. ANS:

Answers may vary. For example:



PTS:1DIF:EasyREF:8.2 Properties of Chords in a CircleLOC:9.SS1TOP:Shape and Space (Measurement)KEY:Conceptual Understanding

20. ANS:



21.	PTS: 1 LOC: 9.SS1 ANS: Inscribed angle		Easy REF: 8.3 Properties Shape and Space (Measurement)	
22.	PTS: 1 LOC: 9.SS1 ANS: Inscribed angle: ∠PR Central angle: ∠POQ	٤Q	Easy REF: 8.3 Properties Shape and Space (Measurement)	s of Angles in a Circle KEY: Conceptual Understanding
23.	PTS: 1 LOC: 9.SS1 ANS: 180°	DIF: TOP:	Easy REF: 8.3 Properties Shape and Space (Measurement)	s of Angles in a Circle KEY: Conceptual Understanding
24.	PTS: 1 LOC: 9.SS1 ANS: $y^{\circ} = 68^{\circ}, z^{\circ} = 136^{\circ}$	DIF: TOP:	Easy REF: 8.3 Properties Shape and Space (Measurement)	s of Angles in a Circle KEY: Conceptual Understanding
25.	PTS: 1 LOC: 9.SS1 ANS: $y^{\circ} = 38^{\circ}, z^{\circ} = 52^{\circ}$	DIF: TOP:	Easy REF: 8.3 Properties Shape and Space (Measurement)	s of Angles in a Circle KEY: Conceptual Understanding
	PTS: 1 LOC: 9.SS1	DIF: TOP:	Moderate REF: 8.3 Properties Shape and Space (Measurement)	s of Angles in a Circle KEY: Conceptual Understanding

PROBLEM

26. ANS:

OV = 11 km + 6400 km

= 6411 km

 $OH = 6400 \, \mathrm{km}$

Use the Pythagorean Theorem in $\triangle OHV$ to solve for HV. HV² = $OV^2 - OH^2$

 $HV^2 = 6411^2 - 6400^2$

 $HV^2 = 140\ 921$

 $HV = \sqrt{140.921}$

HV = 375.3944...

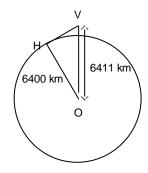
The vulture was about 375 kilometres from the horizon.

PTS: 1	l	DIF:	Moderate	REF:	8.1 Properties	of Tang	gents to a Circle
LOC: 9	9.SS1	TOP:	Shape and Spa	ace (Me	asurement)	KEY:	Problem-Solving Skills

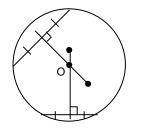
27. ANS:

The distance from the centre of the mirror to the hook is: OT So, the distance from the top of the mirror to the hook is: OT – 28 cm Solve for OT. $OT^2 = 28^2 + 24^2$ $OT^2 = 1360$ $OT = \sqrt{1360}$ $OT = \sqrt{1360}$ OT = 36.8781...So, OT - 28 cm= 36.8781... cm - 28 cm= 8.8781... cmSo, the hook is about 8.9 cm above the mirror.

PTS: 1DIF: ModerateREF: 8.1 Properties of Tangents to a CircleLOC: 9.SS1TOP: Shape and Space (Measurement)KEY: Problem-Solving Skills



28. ANS:

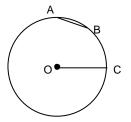


I know that the centre of the circle lies along the perpendicular bisector of a chord. So, when two different perpendicular bisectors are drawn, the centre of the circle is the point where they intersect.

PTS:1DIF:EasyREF:8.2 Properties of Chords in a CircleLOC:9.SS1TOP:Shape and Space (Measurement)KEY:Problem-Solving Skills | Communication

29. ANS:

- a) No. A chord joins two points on a circle. Given one point on a circle, the point farthest from that point is on the opposite side of the circle. The line connecting these two points passes through the centre of the circle, so it is a diameter.
- b) Yes. For example, in this circle, chord AB is shorter than radius OC.



PTS: 1 DIF: Moderate REF: 8.2 Properties of Chords in a Circle

LOC: 9.SS1 TOP: Shape and Space (Measurement)

KEY: Problem-Solving Skills | Communication

30. ANS:

Draw two chords.

Construct the perpendicular bisectors of the chords.

The intersection of the perpendicular bisectors is the centre of the circle.

PTS:1DIF:ModerateREF:8.2 Properties of Chords in a CircleLOC:9.SS1TOP:Shape and Space (Measurement)

KEY: Problem-Solving Skills | Communication

31. ANS:

Sketch a diagram.

Let *d* represent the distance from the chord to the centre of the circle.

Draw a radius from the centre to one end of the chord.

Label the known lengths.

PR is a chord of the circle, and OQ is perpendicular to the chord, passing through the centre of the circle, so PQ = QR and QR is $\frac{1}{2}$ of PR:

$$QR = \frac{1}{2} (26 \text{ cm})$$
$$= 13 \text{ cm}$$

ST is a diameter of the circle, and OR is a radius of the circle, so OR is $\frac{1}{2}$ of ST:

$$ST = \frac{1}{2} (38 \text{ cm})$$
$$= 19 \text{ cm}$$

Use the Pythagorean Theorem in $\triangle OQR$. $d^2 + 13^2 = 19^2$

$$d^{2} = 19^{2} - 13^{2}$$

$$d^{2} = 19^{2} - 13^{2}$$

$$d^{2} = 192$$

$$d = \sqrt{192}$$

$$d = 13.8564...$$
by the chord is approximately 14 cm from the centre of the circle.

So, app IJ

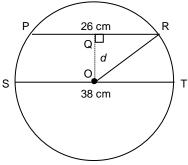
REF: 8.2 Properties of Chords in a Circle PTS: 1 DIF: Moderate TOP: Shape and Space (Measurement) LOC: 9.SS1 KEY: Conceptual Understanding

Q

32. ANS:

The sum of the central angles in a circle is 360°. $133^{\circ} + 107^{\circ} + x^{\circ} = 360^{\circ}$

> $240^{\circ} + x^{\circ} = 360^{\circ}$ $x^{\circ} = 360^{\circ} - 240^{\circ}$ $x^{o} = 120^{o}$



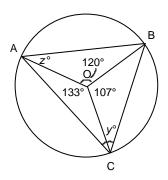
R

13 cm

 \angle ACB is an inscribed angle and \angle AOB is a central angle subtended by the same arc.

So,
$$\angle ACB = \frac{1}{2} \angle AOB$$

$$y^{o} = \frac{1}{2} \times 120^{o}$$
$$y^{o} = 60^{o}$$



OA and OB are radii, so $\triangle AOB$ is isosceles with $\angle OAB = \angle OBA = z^{\circ}$. The sum of the angles in a triangle is 180°, so in $\triangle AOB$: $z^{\circ} + z^{\circ} + 120^{\circ} = 180^{\circ}$

$$2z^{\circ} + 120^{\circ} = 180^{\circ}$$
$$2z^{\circ} = 180^{\circ} - 120^{\circ}$$
$$2z^{\circ} = 60^{\circ}$$
$$z^{\circ} = \frac{60^{\circ}}{2}$$
$$z^{\circ} = 30^{\circ}$$

PTS:	1	DIF:	Difficult	REF:	8.3 Properties	of Angl	les in a Circle
LOC:	9.SS1	TOP:	Shape and Spa	ace (Me	asurement)	KEY:	Problem-Solving Skills